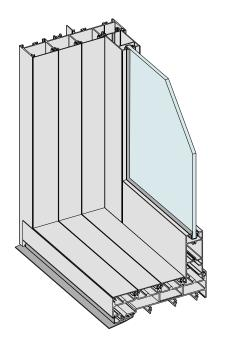
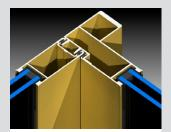
DESIGNER SERIES | SERIES 618 MAGNUM™ SLIDING DOOR





KEY FEATURES

- Stacking sliding door offering 2, 3 and 4 panel configurations or bi-parting doors up to 8 panels with dedicated cavity sliding option.
- The flat sill design allows the door frame to be recessed completely into the floor for the ultimate finish.
- The 33mm thick stiles are ideal for extra large doors (up to 3000mm) in high wind load areas.
- Tested to very high water resistance of 300Pa standard sill, • 450Pa high performance sill and 660Pa cyclone sill, allowing these doors to be installed into most residential projects.
- 90° corner sliding option no central meeting post.
- Optional stacking flydoor system nests into the main frame.
- For the ultimate screen this door system can be fitted with Centor[™] retractable screen behind the glass doors.
- Unused frame recesses are closed off with snap-in flat fillers for improved appearance and water resistance.
- Heavy door panels use double or guad wheels, the guad wheels will support panels up to 250Kg.



We offer this door in many configurations, including the 90° corner opening shown above. This illustration also shows the double glazing option.

The above illustration shows the completely flat sill design. It features a four track XXXF flat sill with recessed sump on the outside and Centor™ roller screen on the inside

heavy duty rollers. We fit double bogey wheels under heavy doors to ensure they slide smoothly for years to come.

Double bogey wheels shown above.

WEATHER

Maximum Water 300 Pa.

(standard sill 44mm) 450 Pa (high performance sill 50mm) 660 Pa. (cyclone sill 70mm)



Mortice lock option with ANDO™ or ICON™ (shown above) pull handles and matching cylinder escutcheons, ANDO™ shown above. On heavy doors we recommend D-pulls.

ACOUSTICS

6.38mm VLam Hush™ Rw32 (0;-2)

10.5mm VLam Hush™ Rw34 (0;-2)

6.5mmVLam Hush™ /8/ 5Tgh Rw35 (-1;-4)

*Dimensions subject to individual site conditions. BAL-40 compliance may limit glass options. Maximum glass size for BAL-40 products is 5m².

vantagealuminium.com.au/618

The information contained in this product information sheet is general in nature and is not sufficient for the specification or manufacture of AWS products. Refer to your AWS Fabricator for more detailed information. AWS reserves the right to modify designs without notice.

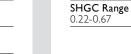
GENERAL

Max Frame Height* 3000mm

Max Panel Width* 2000mm

Max Glass Thickness 24mm

Frame Depth 133.5mm-177.5mm



ENERGY

3.0-6.2

UW Range

